


Liebert®

Mini-Mate2™ 1 To 8 Tons

Overhead Precision Cooling

And Humidity Control



Precision Cooling In A Space-Saving, Ceiling-Installed System

When IT equipment needs precision cooling and humidity control, but floor space is limited, the Liebert® Mini-Mate2™ can provide the overhead answer. This flexible, space-saving system is the ideal solution for small areas where space is at a premium:

- Network Closets
- VoIP
- IDF
- Telecommunications Equipment
- Data Processing
- Control Rooms
- Desktop Publishing
- Network Facilities
- Laboratories
- Other Critical Electronic Systems

Liebert Mini-Mate2 Offers:

Higher Reliability:

High Sensible Cooling Capacity. Unlike "comfort" air conditioners, Liebert systems are designed for the cooling requirements of electronic equipment – 80% of the capacity dedicated to the removal of dry "sensible" heat, and 20% for the control of humidity.

Reliable. Based on a field-proven system, the Liebert Mini-Mate2 is manufactured with rugged, efficient components. To ensure 365 days x 24 hours operation at your site, each system is factory tested.

Warranty Protection. In addition to the standard one-year warranty, your Liebert Representative can offer extended warranties on the unit, compressor, parts and labor.

Preventive Maintenance Programs. Liebert factory-certified personnel provide regular inspections and service to extend the life of the system.

Liebert Spare Parts. Highest-quality parts, designed for your system, are easily available through your Liebert service representative.

Flexibility:

Uses Zero Floor Space. The evaporator and indoor condensing units are mounted above the dropped ceiling, requiring minimal site disturbance.

Simple Control. Split systems require simple thermostat-type wiring to controls and condensing units.

Designed For Easy Component Access. Most units can be serviced from the front.

Option Kits. Single-point power kits, sweat adapters, condensate pumps, duct adapters and other options are ordered as kits, ensuring availability of required parts and complete compatibility with your system.

Agency Listed. Standard 60Hz units are CSA certified to the harmonized U.S. and Canadian product safety standard, CSA C22.2 No 236/UL1995 for "Heating and Cooling Equipment" and are marked with the CSA c-us logo.





The components in units are located for easy service (1 ton self-contained unit shown)

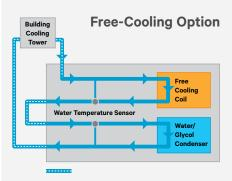


Liebert® Monitoring Solutions: When You Need To Know

LOW TOTAL COST OF OWNERSHIP

High-Efficiency Compressor. The rotary or scroll compressors are both energy-efficient and rugged, to ensure continuous operation.

Free-Cooling Option. A second cooling coil allows the system to take advantage of colder outdoor temperatures and bypass compressor operation.



Field-supplied piping

When water temperature goes below 45°F, cooling switches over to Free-Cooling operation. A separate chilled water source can also be used with Air-Cooled system. Note: Special cupro-nickel free-cooling coil must be specified when applied to open cooling tower.

You will find a full-range of monitoring and control systems, communications modules designed to interface Liebert equipment with a variety of building management systems, plus stand-alone monitoring, control and leak detection devices.

Local And Remote Monitoring Panels

These units provide basic monitoring and control for a single unit or small groups of equipment either at the equipment location or to a remote site.

Products include:

- Liebert Universal Monitor
- Liebert Controllers

Leak Detection

Liebert Liqui-tect® leak detection systems alert facility personnel to the presence of leaking fluids before serious damage results. They provide quick sensing and accurate reporting of leaks below the floor, above the ceiling or at the perimeter of a room.

Products include:

- Liebert Liqui-tect Panel Two Channel Direct Read Leak Detection
- Liebert Zone Leak Detection Kits
- Liebert Point Leak Detection Sensor

Fundamental Monitoring

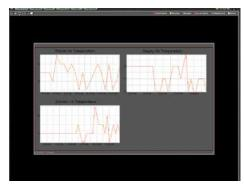
Liebert Nform™ is a centralized monitoring and communications software package that combines full-scale monitoring with cost-effective deployment through the use of the existing network infrastructure.

Products include:

- Liebert Nform Software
- Liebert IntelliSlot Web/485
 Card ADPT

Advanced Monitoring

Liebert SiteScan® Web offers comprehensive, centralized monitoring, control, data analysis and reporting for a full-range of computer support systems. It provides web-based site monitoring, alarm management and trending/analysis for critical sites.



For further information, please refer to www.liebert.com

Third Party Monitoring System Connectivity

The use of open protocols allows you to interface Liebert units and monitoring systems with other types and brands of control equipment including BMS, NMS, SCADA and fire alarm systems.

Protocols supported:

- Modbus
- BACnet
- SNMP

The Right Size To Fit Your Space And Application

With more than 10,000 possible configurations, there is a Liebert Mini-Mate2™ system available to fit the needs of many room cooling or spot cooling requirements.

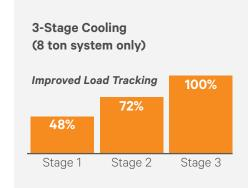
Liebert Mini-Mate2 Product Features Include:

- Available in 1, 1.5, 2, 3, 5 & 8 ton capacities (3-stage cooling on 8-ton)
- Self-contained or split systems allow for fitting systems with a variety of architectures
- Reliable refrigeration components featuring rotary or scroll compressors with copper tube aluminum fin coils provide high-efficiency
- Units are fully charged with refrigerant and come standard with quick-connect fittings to reduce installation time
- Available in air-cooled, water-cooled, glycol-cooled or chilled-water configurations
- Easy-to-use menu-driven microprocessor control
- Optional room sensors available
- Hot gas bypass for low load applications

Microprocessor Control Features:

- User-friendly wall-mount display
- Provides precise control of all unit functions
- Temperature Control
- Humidity Control
- Alarm Indication
- Programming
- Auto Restart





A unique compressor staging system utilizes independent 3-ton and 5-ton circuits to provide better control of room conditions. The unit microprocessor continuously monitors recent cooling operation and selects the most economical cooling stage to satisfy demand.

- Single-point power connection kit to facilitate close coupled evaporator & condensing unit wiring
- Multiple air-cooled heat rejection solutions: indoor ducted and outdoor (standard ambient, high ambient and Quiet-Line)
- 2-way or 3-way water regulating valves rated for standard or high-pressure applications
- Unit disconnect, smoke sensor, and/or high-temp sensor options
- Site monitoring and communication devices to meet monitoring needs
- R407C refrigerant

1-1.5 Ton with grille



A Variety Of Options Help You Meet Numerous Applications:

- Grille (1-1.5 tons) or Plenum (2-3 tons) that fits 2'x4' ceiling grid for direct supply & return air distribution
- Fan speed and/or blower options to handle supply air ductwork with higher external static pressures
- Filter box or duct kits to connect to ducted sites
- Hot water reheat to utilize building hot water for energy savings
- Stainless steel electric reheat and/or canister humidifier for humidity control
- High-pressure chilled water systems

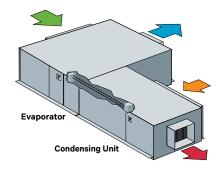


Product Option Availability

Pro	duct Option Availability						
					Y (TON		
		1	1.5	2	3	5	8
	Chilled Water (rated @ 300 psi static pressure)		•		•	•	
	Chilled Water (rated @ 400 psi static pressure)					•	•
	Self-Contained Air-Cooled	•	•				
S	Self-Contained Water/Glycol-Cooled	•	•				
Type	Split System Air-Cooled w/Centrifugal Indoor Condensing Unit			•	•	•	•
System Types	Split System Air-Cooled w/Outdoor High Ambient Prop Fan Condensing Unit			•	•	•	
Ś	Split System Air-Cooled w/Outdoor Prop Fan Condensing Unit	•	•	•	•	•	•
	Split System Air-Cooled w/Outdoor Quiet-Line Prop Fan Condensing Unit			•	•	•	
	Split System Water/Glycol-Cooled (2- or 3-way Valve, 150 or 350 psi)			•	•	•	•
	50 & 60 Hz voltages	•	•	•	•	•	•
	Canister Humidifier	•	•	•	•	•	•
	Chilled Water w/High Close-Off Pressure Valve		•		•	•	•
	Direct-Drive Motor/Two-Speed	•	•	•	•		
- Co	Filter Clog Alarm	•	•	•	•	•	•
tion	High Temp Sensor (Firestat)	•	•	•	•	•	•
o p	Free-Cooling Coil	•	•	•	•	•	•
Factory Installed Options ¹	Hot Gas Reheat (self-contained systems only)	•	•				
y Ins	Hot Water Reheat (chilled water systems only)		•		•	•	•
ctor	Internal Disconnect Switch	•	•	•	•	•	•
ъ	SCR Reheat	•	•	•	•	•	•
	Smoke Sensor	•	•	•	•	•	•
	Stainless Steel Electric Reheat	•	•	•	•	•	•
	R407C	•	•	•	•	•	•
	High External Static Option			•	•	•	•
-	15' or 30' Refrigerant Line Sets (R-407C)	•	•	•	•		
ories	Condensate Pump Kit	•	•	•	•	•	•
cessories1	Duct Kit	•	•	•	•	•	•
	Filter Box	•	•	•	•	•	•
Ship Loose Ac	Remote Sensors	•	•	•	•	•	•
hip L	Single Point Power Kit			•	•	•	•
S	Supply & Return Grille/Plenum	•	•	•	•		
	Liebert Liqui-tect 410 Point Detection Leak Detection Sensor	•	•	•	•	•	•
	Liebert LT460-K Zone Leak Detection Kits	•	•	•	•	•	•
	Liebert IntelliSlot Web/485 Card ADPT	•	•	•	•	•	•
ng²	Liebert ENV-DO Environmental Interface Card	•	•	•	•	•	•
Monitoring ²	Liebert AC8 Controller	•	•	•	•	•	•
Mon	Liebert RCM4 Four-Point Dry Contact Monitor	•	•	•	•	•	•
	Liebert Universal Monitor Remote Dry Contact Monitor	•	•	•	•	•	•
	Liebert Site Scan Monitoring	•	•	•	•	•	•
	Liebert AC4 Autochangeover Controller	•	•	•	•	•	•



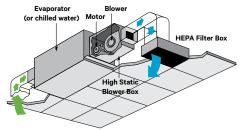
Single-Point Power Kit



Field installed single-point power kit simplifies connection and installation.

High Static Pressure Option

2-3 Ton Shown



Evaporator Supply

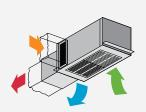
Evaporator Return

Condenser Return

Condenser Supply

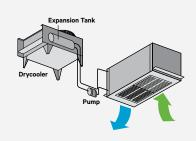
1 And 1-1/2 Ton Systems

AIR-COOLED



Self-Contained Air-Cooled with Grille

WATER/GLYCOL

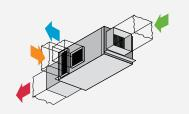


Self-Contained Glycol System with Grille

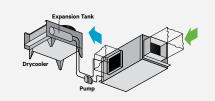
CHILLED-WATER



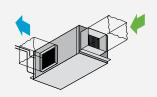
Chilled-Water with Grille



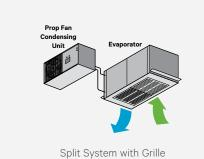
Self-Contained Air-Cooled Ducted Optional Filter Box, Duct Connection Available

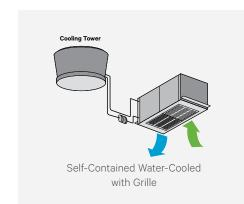


Self-Contained Glycol System Ducted Optional Filter Box, Duct Connection Available



Chilled-Water Ducted Optional Filter Box, Duct Connection Available



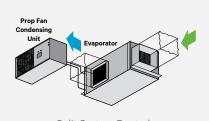




Evaporator Return

Condenser Return

Condenser Supply



Split System Ducted Optional Filter Box, Duct Connection Available





Specifications

1 And 1-1/2 Ton Systems

		60HZ ONLY							
			AIR COOLED SYSTEM						
		Split System with Out	door Condensing Unit	Self-Co	ntained				
		1 Ton	1.5 Tons	1 Ton	1.5 Tons				
Evaporator		MMD12E	MMD18E	MMD12A	MMD18A				
Condensing Unit or Fan		PFH014A	PFH020A	MM2CF	MM2CF				
Net Capacity Data* - kW (Btuh) @ High Fan S	peed CFM							
80°F DB, 62.8°F WB (26.7°C	Total	4.45 (15,200)	5.65 (19,300)	3.70 (12,600)	5.55 (18,900)				
DB,17.1°C WB) 38% RH	Sensible	4.10 (14,000)	5.35 (18,300)	3.60 (12,300)	5.30 (18,100)				
75°F DB, 61°F WB (23.9°C	Total	4.25 (14,500)	5.35 (18,300)	3.50 (12,000)	5.30 (18,100)				
DB,16.1°C WB) 45% RH	Sensible	3.65 (12,500)	4.85 (16,500)	3.20 (11,000)	4.75 (16,200)				
72°F DB, 60°F WB (22.2°C	Total	4.15 (14,100)	5.25 (18,000)	3.45 (11,700)	5.15 (17,600)				
DB,15.5°C WB) 50% RH	Sensible	3.35 (11,500)	4.45 (15,200)	3.00 (10,200)	4.40 (15,000)				

			60HZ ONLY							
		WATER-	COOLED	GLYCOL-COOLED						
		Self-co	ntained	Self-Co	ntained					
		1 Ton	1.5 Tons	1 Ton	1.5 Tons					
Unit		MMD14W	MMD20W	MMD14W	MMD20W					
Net Capacity Data* - kW (Btuh) @ High Fan S	Speed CFM								
80°F DB, 62.8°F WB (26.7°C	Total	4.05 (13,800)	6.40 (21,800)	3.50 (11,900)	5.20 (17,800)					
DB,17.1°C WB) 38% RH	Sensible	3.85 (13,100)	5.80 (19,800)	3.45 (11,800)	5.10 (17,400)					
75°F DB, 61°F WB (23.9°C	Total	3.85 (13,100)	6.15 (21,000)	3.30 (11,300)	5.00 (17,000)					
DB,16.1°C WB) 45% RH	Sensible	3.45 (11,800)	5.20 (17,700)	3.10 (10,600)	4.55 (15,600)					
72°F DB, 60°F WB (22.2°C	Total	3.80 (12,900)	6.00 (20,500)	3.20 (11,000)	4.85 (16,600)					
DB,15.5°C WB) 50% RH	Sensible	3.15 (10,800)	4.80 (16,400)	2.90 (9,800)	4.10 (14,000)					

		60НZ	50HZ
		CHILLED	WATER
		Self-contained	Self-Contained
		1.5 Tons	1.5 Tons
Chilled Water Unit		MMD23C	MMD22C
Net Capacity Data* - kW (Btuh) 45°F (7.2°C) I	EWT & 10°F (5.6°C) temp. rise - High Fan Speed CFM	
80°F DB, 62.8°F WB (26.7°C	Total	4.85 (16,500)	4.85 (16,500)
DB,17.1°C WB) 38% RH	Sensible	4.80 (16,300)	4.80 (16,300)
75°F DB, 61°F WB (23.9°C	Total	3.80 (13,000)	3.80 (13,000)
DB,16.1°C WB) 45% RH	Sensible	3.80 (13,000)	3.80 (13,000)
72°F DB, 60°F WB (22.2°C	Total	3.20 (11,000)	3.20 (11,000)
DB,15.5°C WB) 50% RH	Sensible	3.20 (10,900)	3.20 (10,900)

^{*}The net capacity data has fan motor heat factored in for all ratings and the entering air conditions of 75°F (23.9°C), 45% RH, is the standard rating condition for ASHRAE 127-2007. All capacities are nominal values; actual performance will be ±5%.

7

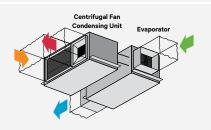
2 and 3 Ton Systems

AIR-COOLED

Utilizes Split System Evaporator



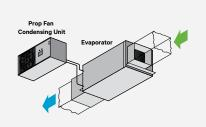
Remote Air-Cooled Condensing Unit Supply & Return Air Plenum



Remote Air-Cooled Condensing Unit Supply & Return Air Ducted Optional Filter Box, Duct Connection Available



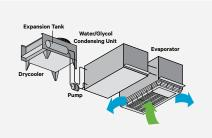
Outdoor Prop Fan Condensing Unit Supply & Return Air Plenum



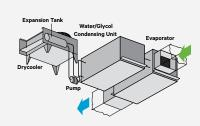
Outdoor Prop Fan Condensing Unit Supply & Return Air Ducted Optional Filter Box, Duct Connection Available

WATER/GLYCOL

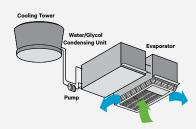
Utilizes Split System Evaporator



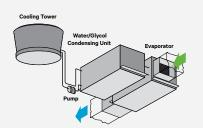
Remote Water/Glycol-Condensing Unit Supply & Return Air Plenum



Remote Water/Glycol-Condensing Unit Supply & Return Air Ducted Optional Filter Box, Duct Connection Available



Remote Water/Glycol-Condensing Unit Supply & Return Air Plenum

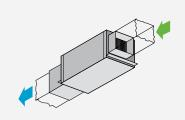


Remote Water/Glycol-Condensing Unit Supply & Return Air Ducted Optional Filter Box, Duct Connection Available

CHILLED-WATER



Chilled-Water Supply & Return Plenum



Chilled-WaterSupply & Return Air Ducted Optional Filter Box, Duct Connection Available

Note: All split systems may be close-coupled or configured with condensing unit located remotely from the evaporator.

Evaporator Supply

Evaporator Return

Condenser Return

Condenser Supply



Specifications

2 And 3 Ton Systems

			60	50HZ			
				AIR COOLE	D SYSTEM		
		with Outdoor C	condensing Unit	with Centrifugal Condensing Unit		with Outdoor Condensing Unit	with Centrifugal Condensing Unit
		2 Tons	3 Tons	2 Tons	3 Tons	3 Tons	3 Tons
Evaporator		MMD24E	MMD36E	MMD24E	MMD36E	MMD35E	MMD35E
Condensing Unit		PFH - Outdoor	PFH - Outdoor	MCD - Indoor	MCD - Indoor	PFH - Outdoor	MCD - Indoor
Net Capacity Data* - kW (Btuh) @ High Fan	Speed CFM					
80°F DB, 62.8°F WB (26.7°C	Total	6.70 (22,900)	9.90 (33,800)	6.50 (22,200)	9.35 (31,900)	9.95 (34,000)	9.50 (32,400)
DB,17.1°C WB) 38% RH	Sensible	6.50 (22,200)	9.40 (32,100)	6.35 (21,700)	9.10 (31,000)	9.40 (32,100)	9.15 (31,300)
75°F DB, 61°F WB (23.9°C	Total	6.40 (21,800)	9.55 (32,500)	6.15 (20,900)	8.95 (30,600)	9.60 (32,700)	9.10 (31,100)
DB,16.1°C WB) 45% RH	Sensible	5.70 (19,500)	8.30 (28,400)	5.60 (19,100)	8.05 (27,500)	8.35 (28,500)	8.15 (27,800)
72°F DB, 60°F WB (22.2°C	Total	6.20 (21,200)	9.30 (31,800)	5.95 (20,300)	8.75 (29,900)	9.35 (31,900)	8.90 (30,400)
DB,15.5°C WB) 50% RH	Sensible	6.20 (21,200)	7.70 (26,200)	5.10 (17,400)	7.40 (25,300)	7.70 (26,200)	7.45 (25,500)

			60	50HZ			
		WATER-	COOLED	GLYCOL-	COOLED	WATER-COOLED	GLYCOL-COOLED
		2 Tons	3 Tons	2 Tons	3 Tons	3 Tons	3 Tons
Evaporator		MMD24E	MMD36E	MMD24E	MMD36E	MMD35E	MMD35E
Condensing Unit		MCD26W	MCD38W	MCD26W	MCD38W	MCD37W	MCD37W
Net Capacity Data* - kW (Btuh) @ High Fan	Speed CFM					
80°F DB, 62.8°F WB (26.7°C	Total	7.60 (26,000)	11.0 (37,600)	6.25 (21,300)	9.05 (30,900)	11.3 (38,700)	9.20 (31,400)
DB,17.1°C WB) 38% RH	Sensible	6.95 (23,700)	9.95 (33,900)	6.20 (21,200)	8.95 (30,500)	10.1 (34,400)	9.00 (30,700)
75°F DB, 61°F WB (23.9°C	Total	7.30 (24,900)	10.6 (36,300)	5.90 (20,200)	8.70 (29,600)	11.0 (37,400)	8.80 (30,100)
DB,16.1°C WB) 45% RH	Sensible	6.15 (20,900)	8.85 (30,200)	5.50 (18,800)	7.95 (27,100)	9.00 (30,700)	8.00 (27,300)
72°F DB, 60°F WB (22.2°C	Total	7.10 (24,300)	10.4 (35,500)	5.75 (19,700)	8.45 (28,900)	10.7 (36,600)	8.60 (29,400)
DB,15.5°C WB) 50% RH	Sensible	5.65 (19,300)	8.20 (27,900)	5.00 (17,100)	7.30 (24,900)	8.30 (28,400)	7.35 (25,100)

		60НZ	50HZ
		CHILLED	WATER
		3 Tons	3 Tons
Unit		MMD40C	MMD39C
Net Capacity Data* - kW (Btuh)) 45°F (7.2°C) E	EWT & 10°F (5.6°C) temp. rise - High Fan Speed CFM	
80°F DB, 62.8°F WB (26.7°C	Total	10.1 (34,600)	10.1 (34,600)
DB,17.1°C WB) 38% RH	Sensible	9.40 (32,100)	9.40 (32,100)
75°F DB, 61°F WB (23.9°C	Total	8.25 (28,200)	8.25 (28,200)
DB,16.1°C WB) 45% RH	Sensible	7.60 (26,000)	7.60 (26,000)
72°F DB, 60°F WB (22.2°C	Total	7.10 (24,200)	7.10 (24,200)
DB,15.5°C WB) 50% RH	Sensible	6.50 (22,200)	6.50 (22,200)

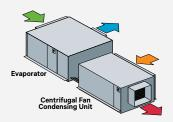
^{*}The net capacity data has fan motor heat factored in for all ratings and the entering air conditions of 75°F (23.9°C), 45% RH, is the standard rating condition for ASHRAE 127-2007. All capacities are nominal values; actual performance will be ±5%.

ç

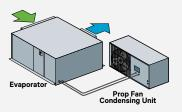
5 and 8 Ton Systems

5 Ton System

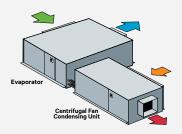
AIR-COOLED



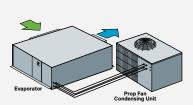
Indoor Air-Cooled Condensing Unit Supply & Return Air Ducted Optional Filter Box/ Duct Connection Available



Outdoor Prop Fan Condensing Unit Supply & Return Air Ducted Optional Filter Box/ Duct Connection Available

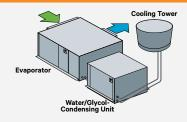


Indoor Air-Cooled Condensing Unit Supply & Return Air Ducted Optional Filter Box/ Duct Connection Available

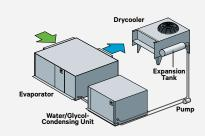


Outdoor Prop Fan Condensing Unit Supply & Return Air Ducted Optional Filter Box/ Duct Connection Available

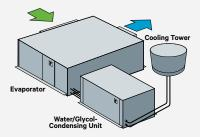
WATER/GLYCOL



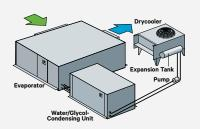
Remote Water/Glycol-Condensing Unit Supply & Return Air Ducted Optional Filter Box/ Duct Connection Available



Remote Water/Glycol Condensing Unit Supply & Return Air Ducted Optional Filter Box/ Duct Connection Available

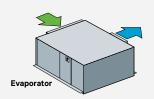


Remote Water/Glycol-Condensing Unit Supply & Return Air Ducted Optional Filter Box/ Duct Connection Available

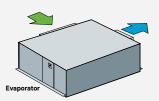


Remote Water/Glycol-Condensing Unit Supply & Return Air Ducted Optional Filter Box/ Duct Connection Available

CHILLED-WATER



Chilled-Water Coil
Supply & Return Air Ducted
Optional Filter Box/
Duct Connection Available



Chilled Water-Coil
Supply & Return Air Ducted
Optional Filter Box/
Duct Connection Available

Evaporator Supply

Evaporator Return

Condenser Return

Condenser Supply

8 Ton System



Specifications		60	DHZ	50HZ					
		AIR COOLED SYSTEM							
5 And 8 Ton Systems		with Outdoor Condensing Unit	with Centrifugal Condensing Unit	with Outdoor Condensing Unit	with Centrifugal Condensing Unit				
		5 Tons	5 Tons	5 Tons	5 Tons				
Evaporator		MMD60E	MMD60E	MMD59E	MMD59E				
Condensing Unit		PFH - Outdoor	MCD - Indoor	PFH - Outdoor	MCD - Indoor				
Net Capacity Data* - kW (Btuh)									
80°F DB, 62.8°F WB (26.7°C	Total	19.2 (65,400)	19.3 (65,700)	18.1 (61,600)	17.9 (61,000)				
DB,17.1°C WB) 38% RH	Sensible	18.5 (63,000)	18.5 (63,200)	17.8 (60,700)	17.7 (60,400)				
75°F DB, 61°F WB (23.9°C	Total	18.4 (62,700)	18.5 (63,000)	17.2 (58,800)	17.1 (58,300)				
DB,16.1°C WB) 45% RH	Sensible	16.4 (55,800)	16.4 (56,000)	15.8 (53,900)	15.7 (53,700)				
72°F DB, 60°F WB (22.2°C	Total	17.9 (61,200)	18.0 (61,500)	16.8 (57,300)	16.7 (56,900)				
DB,15.5°C WB) 50% RH	Sensible	15.0 (51,300)	15.1 (51,500)	14.5 (49,500)	14.4 (49,300)				

		WATER-COOLED	GLYCOL-COOLED	CHILLED WATER	WATER-COOLED	GLYCOL-COOLED	CHILLED WATER
		5 Tons					
Evaporator		MMD60E	MMD60E	MMD92C	MMD59E	MMD59E	MMD91C
Condensing Unit		MCD69W	MCD69W		MCD68W	MCD68W	
Net Capacity Data* - kW (Btuh)							
80°F DB, 62.8°F WB (26.7°C	Total	21.5 (73,500)	18.2 (62,200)	20.1 (68,700)	20.7 (70,700)	16.9 (57,800)	20.1 (68,700)
DB,17.1°C WB) 38% RH	Sensible	19.6 (67,000)	17.9 (61,200)	18.7 (63,900)	19.3 (65,700)	16.9 (57,800)	18.7 (63,900)
75°F DB, 61°F WB (23.9°C	Total	20.8 (70,800)	17.4 (59,500)	16.3(55,600)	19.9 (68,000)	16.1 (54,900)	16.3(55,600)
DB,16.1°C WB) 45% RH	Sensible	17.5 (59,600)	15.9 (54,300)	15.1 (51,500)	17.1 (58,300)	15.2 (52,000)	15.1 (51,500)
72°F DB, 60°F WB (22.2°C	Total	20.3 (69,200)	17.0 (58,000)	13.8 (47,200)	19.5 (66,500)	15.7 (53,500)	13.8 (47,200)
DB,15.5°C WB) 50% RH	Sensible	16.1 (55,000)	14.6 (49,800)	12.8 (43,700)	15.7 (53,700)	14.0 (47,700)	12.8 (43,700)

	60	HZ	50	50HZ	
		AIR COOLE	ED SYSTEM		
	with Outdoor Condensing Unit	with Centrifugal Condensing Unit	with Outdoor Condensing Unit	with Centrifugal Condensing Unit	
	8 Tons	8 Tons	8 Tons	8 Tons	
	MMD96E	MMD96E	MMD95E	MMD95E	
	PFH - Outdoor	MCD - Indoor	PFH - Outdoor	MCD - Indoor	
Total	28.4 (96,900)	28.1 (96,000)	27.9 (95,100)	27.6 (94,200)	
Sensible	27.9 (95,200)	27.8 (94,800)	27.5 (94,000)	27.3 (93,300)	
Total	27.2 (92,700)	26.9 (91,800)	26.6 (90,600)	26.3 (89,900)	
Sensible	24.9 (84,900)	24.9 (84,800)	24.6 (84,100)	24.5 (83,700)	
Total	26.5 (90,400)	26.3 (89,700)	25.9 (88,400)	25.7 (87,700)	
Sensible	22.8 (77,900)	22.8 (77,700)	22.7 (77,300)	22.5 (76,900)	
	Sensible Total Sensible Total	with Outdoor Condensing Unit 8 Tons MMD96E PFH - Outdoor Total 28.4 (96,900) Sensible 27.9 (95,200) Total 27.2 (92,700) Sensible 24.9 (84,900) Total 26.5 (90,400)	with Outdoor Condensing Unit with Centrifugal Condensing Unit 8 Tons 8 Tons MMD96E MMD96E PFH - Outdoor MCD - Indoor Total 28.4 (96,900) 28.1 (96,000) Sensible 27.9 (95,200) 27.8 (94,800) Total 27.2 (92,700) 26.9 (91,800) Sensible 24.9 (84,900) 24.9 (84,800) Total 26.5 (90,400) 26.3 (89,700)	AIR COOLED SYSTEM with Outdoor Condensing Unit with Centrifugal Condensing Unit with Outdoor Condensing Unit 8 Tons 8 Tons 8 Tons MMD96E MMD96E MMD95E PFH - Outdoor PFH - Outdoor PFH - Outdoor Total 28.4 (96,900) 28.1 (96,000) 27.9 (95,100) Sensible 27.9 (95,200) 27.8 (94,800) 27.5 (94,000) Total 27.2 (92,700) 26.9 (91,800) 26.6 (90,600) Sensible 24.9 (84,900) 24.9 (84,800) 24.6 (84,100) Total 26.5 (90,400) 26.3 (89,700) 25.9 (88,400)	

		WATER-COOLED	GLYCOL-COOLED	CHILLED WATER	WATER-COOLED	GLYCOL-COOLED	CHILLED WATER
		8 Tons	8 Tons	8 Tons	8 Tons	8 Tons	8 Tons
Evaporator		MMD96E	MMD96E	MMD8 TC	MMD95E	MMD95E	MMD8 TC
Condensing Unit		MCD98W	MCD98W		MCD97W	MCD97W	
Net Capacity Data* - kW (Btuh)			'	'	'		
80°F DB, 62.8°F WB (26.7°C	Total	31.1 (106,000)	27.0 (92,000)	29.8 (101,800)	30.5 (104,000)	26.5 (90,300)	29.8 (101,800)
DB,17.1°C WB) 38% RH	Sensible	29.6 (101,000)	26.8 (91,600)	27.9 (95,100)	29.2 (99,600)	26.4 (90,100)	27.9 (95,100)
75°F DB, 61°F WB (23.9°C	Total	29.9 (102,000)	25.6 (87,500)	24.0 (82,000)	29.3 (100,000)	25.1 (85,600)	24.0 (82,000)
DB,16.1°C WB) 45% RH	Sensible	26.2 (89,400)	24.2 (82,400)	22.5 (76,700)	25.9 (88,500)	23.9 (81,500)	22.5 (76,700)
72°F DB, 60°F WB (22.2°C	Total	29.2 (99,800)	24.9 (85,100)	20.5 (69,900)	28.7 (98,000)	24.4 (83,200)	20.5 (69,900)
DB,15.5°C WB) 50% RH	Sensible	24.2 (82,600)	22.2 (75,600)	19.1 (65,300)	23.9 (81,600)	21.9 (74,800)	19.1 (65,300)

^{*}The net capacity data has fan motor heat factored in for all ratings and the entering air conditions of 75°F (23.9°C), 45% RH, is the standard rating condition for ASHRAE 127-2007. All capacities are nominal values; actual performance will be ±5%.



VertivCo.com | Vertiv Headquarters, 1050 Dearborn Drive, Columbus, OH, 43085, USA

© 2016 Vertiv Co. All rights reserved. Vertiv and the Vertiv logo are trademarks or registered trademarks of Vertiv Co. All other names and logos referred to are trade names, trademarks or registered trademarks of their respective owners. While every precaution has been taken to ensure accuracy and completeness herein, Vertiv Co. assumes no responsibility, and disclaims all liability, for damages resulting from use of this information or for any errors or omissions. Specifications are subject to change without notice.